### **Care and Maintenance**

Dust with a soft, dry cloth.Do not use abrasive cleaner. To clean mirror, spray a small amount of glass cleaner onto a lint-free cloth and wipe mirror clean.

#### Notice

\* Please make sure that you have all parts indicated before you begin assembly of this item

\* This item should be assembled on a soft surface to prevent scratching the finish during assembly

\*This item may require periodic tightening

## Part List and Hardware List

Piece	Description	Picture	Quantity
А	Stretcher		1 X
В	Side Legs		2 X
С	Top Frame		1 X
D	Glass Top	[ 11]	1 X
Е	Screws		16 X(M5x8mm)

# **SAFAVIEH** FURNITURE

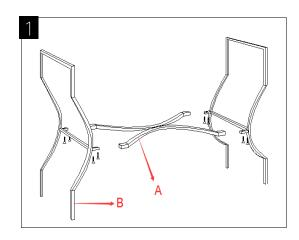
Model # FOX2540A Product Dimensions:



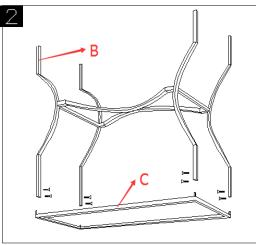
Purchase Date

## Preparation

Before beginning assembly of product, make sure all parts are present. Compare parts with package contents list and hardware contents list. If any part is missing or damaged, do not attempt to assemble the product. Estimated Assembly Time: 10 minutes.

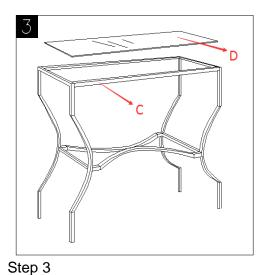


Step 1 Assemble the Side Leg(B) Stretcher(A) together using 8 Screws.



Step 2

Assemble the Side Leg(B) Top Frame(C) together using 8 Screws.



Carefully place the Glass Top (D)