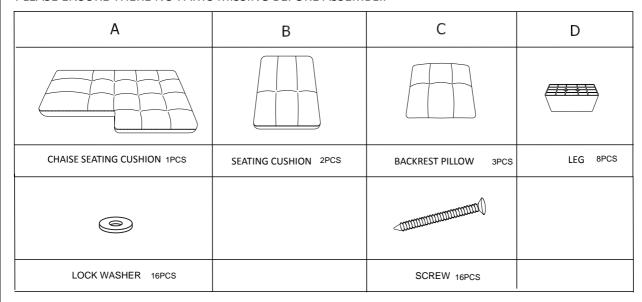
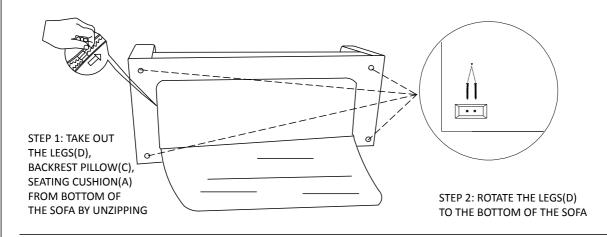
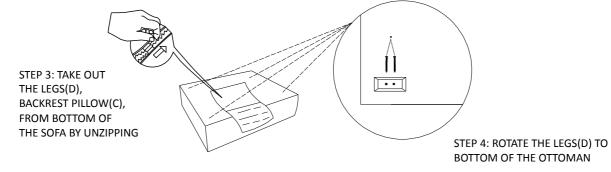
ASSEMBLY INSTRUCTION

PLEASE ENSURE THERE NO PARTS MISSING BEFORE ASSEMBLY.



ATTENTION: THIS ITEM SHOULD BE ASSEMBLED ON A SOFT SURFACE TO PREVENT SCRATCHING THE FINISH DURING ASSEMBLY.





STEP 5: PUT THE PILLOWS AND CUSHIONS ON CORNER SOFA SHOWN ON THE LEFT.

IT IS AVAILABLE FOR PEOPLE TO CHANGE THE CORNER DIRECTION FROM LEFT TO RIGHT.

IT IS ALSO AVAILABLE FOR PEOPLE TO TURN THE CORNER SOFA INTO A 3 SEATER SOFA WITH AN OTTOMAN.



